# Labella 6032 Alcove

60" x 32" x 22/23" Acrylic Tub



#### **DRAINS & OVERFLOW**

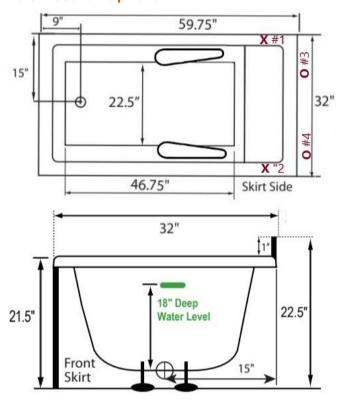
- Overflow Integral Slot in Acrylic- No Trim
- Polished Chrome or Brushed Nickel
  (Optional: White, Biscuit, Black, Polished Nickel or Oil Rubbed Bronze)

#### **SYSTEM TUB FEATURES**

- Quiet Anti-Vibration Pump Pad
- Hydro Cleanse

Motor Location Access X from Skirt (X #1 Right Drain | X# 2 Left Drain) Access O from Behind Backrest

### **Motor Location Options**



Specifications and features are subject to change without notice and are +/- .25". All final measurements should be taken on site from the bathtub.





Back Jets

O Ultra Flow Jets

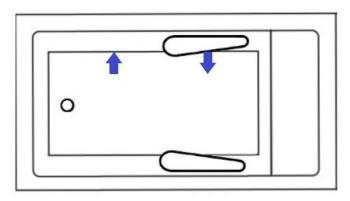
7 Port Jets

2 Jet Neck Pillow

♠ Inlet/Outlet

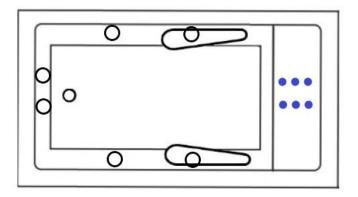
Air Jets

Grab Bar



Heated Soaking Micro Bubble

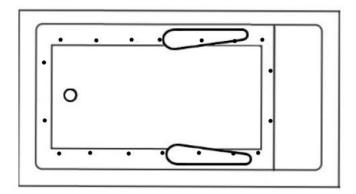
(1) 115v 20AMP GFCI Circuit 1 Motor Location



# 12 Jet Whirlpool

(2) 115v 20AMP GFCI Circuits

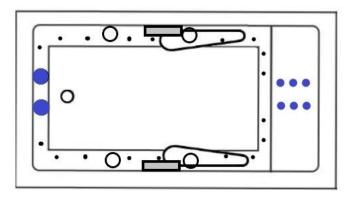
1 Motor Location



# 18 Jet Air Tub

(1) 115v 20AMP GFCI Circuit

1 Motor Location



### **30 Jet Combination**

- (3) 115v 20AMP GFCI Circuits
- 2 Motor Locations

Jet & accessory locations are for demonstrative purposes only, not shown in the exact location.